

Solenoid SIN35V to VDE 0580 Plug plate to ISO 4400/DIN 43650 Protection class IP65

DESCRIPTION

The SIN35V is a switching solenoid. Its design corresponds to VDE standard 0580. The steel housing is zinc coated as a standard. Static pressure tightness is 160 bars. All o-rings are Viton. The solenoids are fixed to the valve with four screws. Depending on the intended use, the solenoid can be supplied with a plug screw, or with integrated manual override. The connector plate corresponds to ISO 4400 and DIN 43650.

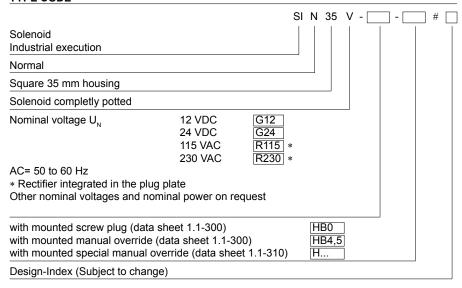
FUNCTION

When the solenoid is energised with the specified nominal voltage, the armature moves from the starting position of its stroke (s=3,2 mm) to the end position (s=0 mm). The switching time is essentially dependent on the application. The power stroke characteristics are designed to suit the requirements of hydraulic valves. AC versions include an electronic rectifier integrated into the connector plate. In this way maximum performance is assured.

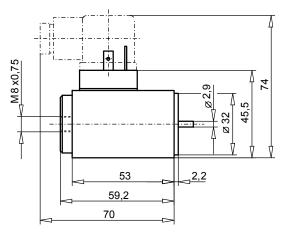
APPLICATION

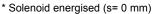
Essential for hydraulic directional and poppet valves. Because of the risk of overheating, the solenoid must never be used separately. The lenght of the fixing screws depends on the base material of the body. An o-ring is used for the valve seal. Information on screws and o-rings will be found in the data sheets relating to the valves concerned. Before changing the plug screw or the screw with integrated manual override, care must be taken to ensure that the solenoid is not under pressure. Risk of injury! The maximum operating pressure is determinded by the valve actually used.

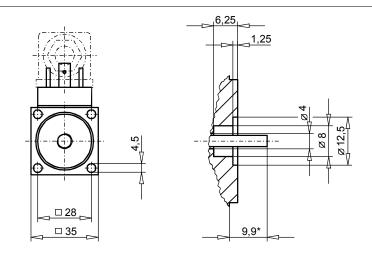
TYPE CODE



DIMENSIONS









CHA	DA	\sim T	ED	ICT	100
СПА	NRA			131	ıcə

160 bar (seal diameter of valve Static pressure tightness max. 27 mm)

With seal diameter of valve = 32mm Static pressure tightness = 120 bar

Coil winding insulation class

Connection/Power supply Over device plug connection to ISO 4400/DIN 43650, (2P+E),

other connections on request

IP65

Protection class EN 60529 100% Relative duty factor Reference temperature

50°C

Viton, other on request Seal Fluid

Mineral oil, other fluid on request

Switching cycles 15000/h

Mounting screws 4 x M4 (Quality 8.8) Housing

Zinc coated steel housing, other

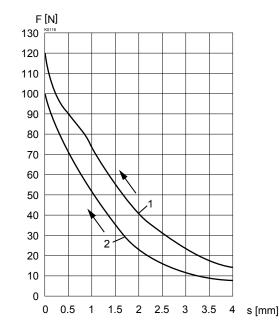
surface treatments on request

		DC	AC	
Totale stroke	(mm)	4	4	
Working stroke	(mm)	1,7	1,7	
Nominal power	(W)	22		
	(VA)		25	
Armature weight	(kg)	0,038	0,038	
Solenoid weight	(kg)	0,45	0,45	
Voltage range	(VDC)	10-250		
	(VAC)		24-250	

	12VDC	24VDC	115VAC	230VAC
Nominal resistance (Ω)	7,2	25	420	1'500
Number of windings (-)	800	1'550	5'930	11'400
Inductivity (mH)	6	22	-	-

PERFORMANCE

Force-stroke characteristics F = f(s)



ACCESSOIRES

Plua HB0 * Article No. 239.2033 Plug with integrated manual override HB4,5 * Article No. 253.8000

* acc. data sheet 1.1-300

Special manual override see data sheet 1.1-310

Plug grey Article No. 219.2001 Plug black Article No. 219.2002

1: U = 100 % U_N Reference temperature = 20 °C (20W) 2: $U = 90 \% U_N$ Reference temperature = 50 °C Solenoid in operating temperature (12W)

The values refer to $U_N = 24$ VDC.

With other nominal voltages deviations can occur.

For curve 2 the solenoid has been mounted on a body □38x54.

Technical explanation see data sheet 1.1-400