


Solenoid operated spool valve with additional hand lever actuation

Flange construction

- ◆ 4/3-way with spring centered mid position
- $\Omega_{\text{max}} = 80 \text{ l/min}$ $p_{\text{max}} = 350 \text{ bar}$





DESCRIPTION

Spool valve according to data sheet 1.2-59 with additional hand lever actuation.

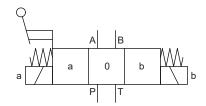
Note!

The standard valve cannot be retrofitted.




SYMBOL

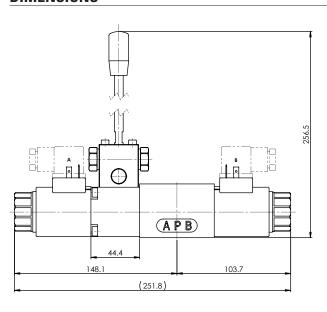
Overview spool types see data sheet 1.2-59



TYPE CODE



DIMENSIONS



GENERAL SPECIFICATIONS

Weight WDMFA06 +1,0 kg

Note!

Other specifications, see data sheet 1.2-59

SURFACE TREATMENT

◆ The flange, the housing and the lever are zinc-nickel coated

Wandfluh AG Postfach CH-3714 Frutigen Tel. +41 33 672 72 72 Fax +41 33 672 72 12 sales@wandfluh.com